DragonFire Racing

3191 N. Washington St. Suite 2 Chandler, AZ 85225 1 (800) 708-9803 WWW.DRAGONFIRERACING.COM





Push Button Plate

Part # **04-0820** Steering Wheel Push Button Plate Deep - Black Part # **04-0821** Steering Wheel Push Button Plate Shallow - Black

Congratulations on your purchase of the DragonFire Steering Wheel Push button Plate. When it comes to driving off road, you want to keep your hands on the wheel at all times. With the push button plate, you can use the push buttons for your accessories, while keeping your hands on the wheel. Be sure to check out the full line of DragonFire Accessories for your vehicle at your local authorized dealer or online at http://www.DragonFireRacing.com

Fits: Standard 6 Bolt Steering Wheel



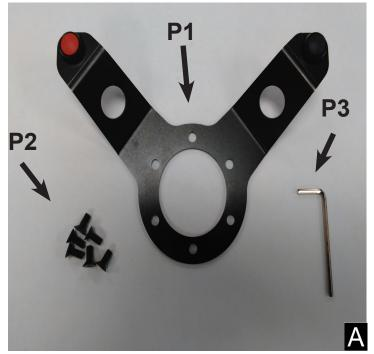
- · Read and understand these instructions before installing product
- Regularly inspect
- · Do not use product if there are any signs of damage


Disclaimer

Off road activities can be hazardous and could lead to injury, dismemberment, paralysis and death. No warranty of representation is made as to the products ability to protect the user from any injury or death. The user assumes that risk. The acceptance and /or use of this merchandise purchased from DragonFire by the customer hereby shall release DragonFire from any and all liability pertaining to the use of such merchandise.

Part & Hardware List			
ITEM	QTY	Description	STEP USED
P1	1	Push Button Plate	2
P2	6	M5 X 16 Flat head screw	4
P3	1	3 mm Allen Wrench	4

Deep Shallow








- Step 1: Place vehicle on a flat and level surface. Place gear selector in "Park" and remove keys from the ignition.
- Step 2: Place the push button plate onto the steering hub and line up the 6 bolt holes (Figure A).

Step 3: Place steering wheel over the push button plate, also lining up with the 6 bolt holes (Figure B).



Step 4: Thread on the bolts, and tighten using the supplied allen wrench (Figure C).



This completes installation. Time to ride and enjoy!

ProTip: Periodically check all hardware and re-tighten if needed.

For further assistance please contact us at customerservice@dragonfireracing.com or 1-800-708-9803.

